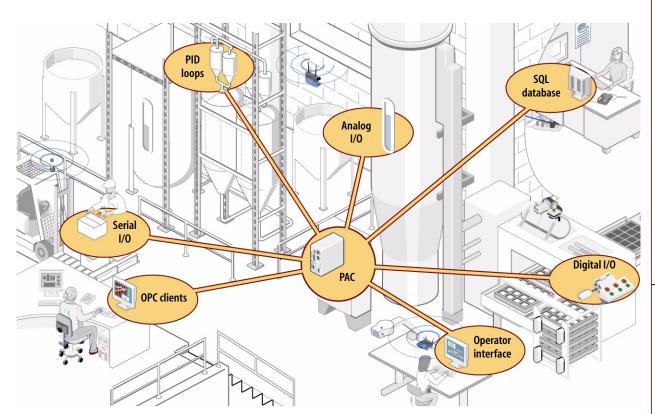
Understanding Programmable Automation Controllers (PACs) in Industrial Automation

Meet the Modern Industrial Application

Implementing a modern industrial application can present a challenging and sometimes daunting mix of requirements. For example, it is well understood that a typical control system must interface with signals from simple sensors and actuators, yet for many modern applications this is merely the starting point. Advanced control features, network connectivity, device interoperability, and enterprise data integration are all capabilities increasingly demanded in a modern industrial application.

These modern requirements extend far beyond the traditional discrete-logic-based control of input/output (I/O) signals handled

by a programmable logic controller (PLC). Most PLCs are programmed using ladder logic, which has its origins in the wiring diagrams used to describe the layout and connections of discrete physical relays and timers in a control system. Applications that diverge from or expand beyond this model become increasingly hard to program in ladder logic. For example, mathematically complex applications such as proportional-integral-derivative (PID) loops used for temperature control involve floating-point arithmetic. To perform these calculations, PLCs must often be enhanced with separate—and separately programmed—hardware cards.



This modern industrial application encompasses multiple tasks requiring I/O point monitoring and control, data exchange via OPC, and integration of factory data with enterprise systems.

PAGE

Making a PLC More Like a PC

Using a PLC to meet modern application requirements for network connectivity, device interoperability, and enterprise data integration presents other challenges. These types of tasks are usually more suited to the capabilities of a computer (PC). To provide these capabilities in a PLC-based application, additional processors, network gateways or converters, "middleware" software running on a separate PC, and special software for enterprise systems must often be integrated into the system.

Making a PC More Like a PLC

On the other hand, a PC packaged for industrial environments can provide many of the capabilities sought in modern applications, particularly those needed for networking and data communication.

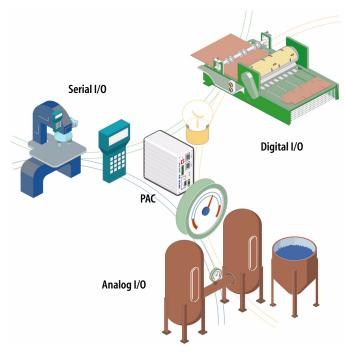
Similar to augmenting a PLC to accomplish PC-like tasks, however, an industrial PC that needs to perform PLC-like tasks, such as machine or process control, also requires expansion. For example, a PC may be using an operating system that is not optimized for high-performance and deterministic industrial applications. Additional I/O expansion cards or special extensions may need to be integrated into the PC's operating system to provide the high-performance, deterministic or near-deterministic operation.

Introducing the PAC

Automation manufacturers have responded to the modern industrial application's increased scope of requirements with industrial control devices that blend the advantages of PLC-style deterministic machine or process control with the flexible configuration and enterprise integration strengths of PC-based systems. Such a device has been termed a programmable automation controller, or PAC.

While the idea of combining PLC and PC-based technologies for industrial control has been attempted previously, it has usually only been done through the "add-on" type of approach described earlier, where additional middleware, processors, or both are used in conjunction with one or more PLCs. A PAC, however, has the broader capabilities needed built into its design. For example, to perform advanced functions like counting, latching, PID loop control, and data acquisition and delivery, a typical PLC-based control system requires additional, and often expensive, processing hardware. A PAC has these capabilities built in.

A PAC is notable for its modular design and construction, as well as the use of open architectures to provide expandability and interconnection with other devices and business systems. In particular, PACs are marked both by efficient processing and I/O scanning, and by



A PAC is multifunctional and can simultaneously monitor and control digital, analog, and serial I/O signals from multiple sources.

the variety of ways in which they can integrate with enterprise business systems.

Characteristics of a PAC

Most agree that industrial analyst ARC Advisory Group originated the term "PAC." ARC coined the term for two reasons: to help automation hardware users better define their application needs, and to give automation hardware vendors a term to more clearly communicate the capabilities of their products.

According to ARC, a programmable automation controller must fulfill the following requirements:

- **Operate using a single platform** in multiple domains, including logic, motion, drives, and process control.
- **Employ a single development platform** using common tagging and a single database for development tasks across a range of disciplines.
- Tightly integrate controller hardware and software.
- Be programmable using software tools that can design control programs to support a process that "flows" across several machines or units.

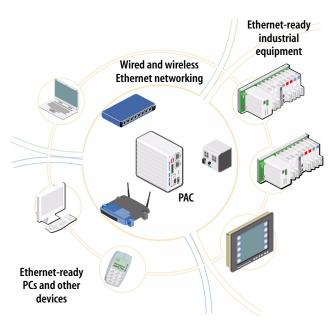
- → Operate on open, modular architectures that mirror industry applications, from machine layouts in factories to unit operation in process plants.
- Employ de-facto standards for network interfaces, languages, and protocols, allowing data exchange as part of networked multi-vendor systems.
- Provide efficient processing and I/O scanning.

Development and Functional Benefits

The characteristics that define a PAC also describe well the key advantages of deploying a PAC in an industrial application. These advantages include being able to independently meet complex requirements that PLCs require extra components to do, and improved control system performance due to tightly integrated hardware and software.

The integrated hardware and software is also an advantage when programming: the integrated development environment (IDE) used to program a PAC includes a single tagname database shared by all development tools. PACs use one software package to address existing and future automation needs, instead of using multiple software packages and utilities from various vendors.

Another PAC benefit is how easily control systems can be upgraded. Modular processor hardware can be replaced with no need to rip out existing sensor and actuator wiring. Due to its compact size, a PAC also conserves valuable cabinet space.



A PAC uses standard network technologies and protocols such as Ethernet and TCP/IP to exchange data.

Acronyms in this White Paper

DAQ Data Acquisition

ERP Enterprise Resource Planning **HMI** Human-Machine Interface

I/O Input/Output

IDE Integrated Development Environment

IP Internet Protocol

OEE Operational Equipment EffectivenessOEM Original Equipment Manufacturer

OPC OLE For Process Control

PAC Programmable Automation Controller

PC Personal Computer

PID Proportional-Integral-DerivativePLC Programmable Logic Controller

PPP Point-to-Point Protocol

PSTN Public Switched Telephone Network

RTU Remote Terminal Unit

SCADA Supervisory Control And Data Acquisition

SCM Supply Chain Management

SNMP Simple Network Management Protocol

SQL Structured Query LanguageTCO Total Cost Of OwnershipTCP Transmission Control Protocol

With their modern networking and communication capabilities, PACs make production information available in or near real time. This in turn makes the data collected more accurate and timely, and thus more valuable for business use.

Financial Benefits

PACs can offer multiple financial advantages. The overall cost of the control system is lowered because hardware is less expensive, and less development and integration time is needed. Purchasing a PAC is often more affordable than augmenting a PLC to have similar capabilities. There is also an increased return on assets, reduced lifecycle costs, and lower total cost of ownership (TCO) due to extending an automation system's range of applications (also known as its domain expertise).

Finally, cash flow is improved: the ability to add I/O as separate modules means that just the minimum number of modules needed for initial development can be used during design, and the remaining modules added toward the end of the project.

Applying the PAC to a Modern Industrial Application

Let's look more closely at how a PAC is applied to a modern industrial application, using the factory application illustrated on page 1.

Single Platform Operating in Multiple Domains

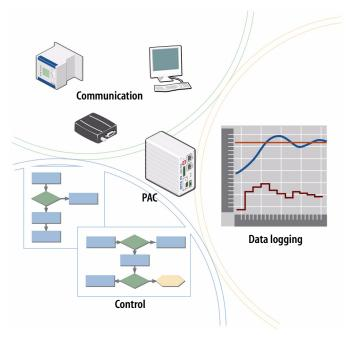
The single PAC shown in the example on page 1 is operating in multiple domains to monitor and manage a production line, a chemical process, a test bench, and shipping activities. To do so, the PAC must simultaneously manage analog values such as temperatures and pressures; digital on/off states for valves, switches, and indicators; and serial data from inventory tracking and test equipment. At the same time, the PAC is exchanging data with an OLE for Process Control (OPC) server, an operator interface, and a SQL (Structured Query Language) database. Simultaneously handling these tasks without need for additional processors, gateways, or middleware is a hallmark of a PAC.

Support for Standard Communication Protocols

In the factory example on page 1, the PAC, operator and office workstations, testing equipment, production line and process sensors and actuators, and barcode reader are connected to a standard 10/100 Mbps Ethernet network installed throughout the facility. In some instances, devices without built-in Ethernet connectivity, such as temperature sensors, are connected to I/O modules on an intermediate Ethernet-enabled I/O unit, which in turn communicates with the PAC.

Using this Ethernet network, the PAC communicates with remote racks of I/O modules to read/write analog, digital, and serial signals. The network also links the PAC with an OPC server, an operator interface, and a SQL database. A wireless segment is part of the network, so the PAC can also communicate with mobile assets like the forklift and temporary operator workstation.

The PAC can control, monitor, and exchange data with this wide variety of devices and systems because it uses the same standard network technologies and protocols that they use. This example includes wired and wireless Ethernet networks, Internet Protocol (IP) network transport, OPC, and SQL. In another control situation, common application-level protocols such as Modbus®, SNMP (Simple Network Management Protocol), and PPP (point-to-point protocol) over a modem could be required. The PAC has the ability to meet these diverse communication requirements.



A PAC simultaneously handles control, communication, data logging, and other tasks.

Exchange Data with Enterprise Systems

In the factory example, the PAC exchanges manufacturing, production, and inventory data with an enterprise SQL database. This database in turn shares data with several key business systems, including an enterprise resource planning (ERP) system, operational equipment effectiveness (OEE) system, and supply chain management (SCM) system. Because data from the factory floor is constantly and automatically updated by the PAC, timely and valuable information is continually available for all business systems.

RTUs, Data Acquisition, and PACs

A remote terminal unit (RTU) is a controller-like device that is installed at a remote location to collect sensor and other data. Popular for decades, RTUs are typically used as part of a supervisory control and data acquisition (SCADA) network, where an RTU sends data to a SCADA master. The RTU also receives information from the SCADA master to operate field devices at the remote location.

Comparing RTUs and PLCs

RTUs are primarily deployed in distant geographic areas to monitor, acquire, and control remotely-dispersed assets such as pipelines, wellheads, lift stations, or telecommunications facilities. Traditional PLCs don't natively possess the communication capabilities needed for

use in these types of applications. Also, PLCs typically don't offer the ruggedness to withstand harsh environmental conditions, nor the flexible I/O configuration required in most RTU applications. In the absence of these capabilities, RTUs were developed specifically with a focus on communication capabilities, suitability for harsh environments, and flexible I/O configuration.

However, legacy RTU communication capabilities are usually outdated, as they were developed in a time of private radio or leased-line networks. Today's open, IP-based wired and wireless local- and widearea networks are more flexible and often less expensive. Because of this, retrofitting an existing RTU or implementing new applications using outdated RTU technology doesn't make good business or technical sense.

PACs, in contrast, provide superior communication capabilities, versatile I/O options, broad temperature and shock specifications, and use today's leading communication standards. These features make PACs a well-suited alternative to legacy RTUs in the field, especially when older, proprietary networks are retired due to increasing maintenance costs or obsolescence.

PC-Based Data Acquisition

A data acquisition (DAQ) system is a PC-based device that provides fast signal acquisition, basic signal conditioning, data storage capabilities, and limited networking. The majority of DAQ systems are PC-based, limiting their use in challenging physical environments or remote locations. Most DAQ systems thus find their home in the comfort of a laboratory rather than in field locations.

PACs offer versatile and flexible signal sensing, conditioning, and multiplexing. With a PAC's powerful processors and large amounts of global memory, acquired raw data can be aggregated, collated, or otherwise processed (for example, converting raw data into engineering units) before being sent to a database or other application. Alternately, the data could be archived locally. Because a PAC is not a PC and isn't hindered by a PC's high cost of ownership, it can be deployed in field applications with confidence.

Choosing a PAC

A variety of industrial automation vendors now offer PAC or PAC-like products. In some cases, the product is more PLC-like, while in other cases the offering is more like an industrial PC. As described earlier, PACs integrate capabilities from both of these devices, so a device that emphasizes PLC or PC capabilities may or may not fit your application requirements.

Consider this rule of thumb

when evaluating PACs or PAC-like automation controllers: To meet your requirements, do you need to add additional processors, network interfaces, or middleware to give the controller more PLC- or PC-like features? If so, look at controllers that more closely match the PAC characteristics listed on pages 2 and 3.

Check Vendor Experience

As with any product, some vendors have been in the game longer than others. While many vendors have recently introduced their new PAC or PAC-like offerings, a select few companies have demonstrated a successful track record of providing PAC functionality several years before the term itself entered the mainstream. Opto 22 is one of these companies.

PACs and Opto 22

In 1990, eleven years before ARC Advisory Group coined the term PAC, Opto 22 was first to market with a PAC-type hardware device in the form of its computer-based *mistic*[™] controller. Current Opto 22 SNAP PAC systems build on more than 15 years of experience and thousands of successful *mistic* and other PAC installations all over the world in applications involving semiconductor processing, material handling, water and wastewater treatment, pipeline monitoring, and more.

Today, what sets Opto 22 PAC systems apart from those of other vendors is this wealth of experience, coupled with ease-of-use, versatility, scalability, and reliability.

Conclusion

A PAC provides in a single compact controller the advanced control features, network connectivity, device interoperability, and enterprise data integration capabilities found in PLC- or PC-based automation controllers. With these features, the PAC has become an integral part of meeting the new and diverse requirements demanded in a modern industrial automation.

About Opto 22 SNAP PAC Products

SNAP PACs from Opto 22 are high-performance, multi-domain, Ethernet-based industrial automation controllers suitable for applications in automation and control, remote monitoring, and data acquisition. SNAP PACs are particularly well-suited to OEMs (Original Equipment Manufacturers), system integrators, and end-users in process control, discrete manufacturing, or hybrid industries and applications. SNAP PACs are tightly coupled with ioProjectTM Basic and ioProject Professional, comprehensive automation software suites providing programming, debugging, human-machine interface (HMI) development, OPC and database connectivity, and utilities.

Two versions of the SNAP PAC are available: the SNAP PAC S-series and the SNAP PAC-R series.


SNAP PAC S-Series

SNAP PAC S-series controllers are standalone controllers suitable for distributed control systems and applications with high I/O point counts or complex Ethernet network architectures. The PAC S-series

currently includes the **SNAP-PAC-S1**, which has a 32-bit multitasking processor with floating point unit, 32 MB of RAM, 16 MB of flash memory, and 8 MB of battery-backed RAM. The SNAP-PAC-S1 offers two independent, auto-negotiating 10/100 Mbps Ethernet interfaces which, when used with ioProject Professional, can be configured to create dual Ethernet networks for segmenting I/O and host traffic, or to create redundant Ethernet link segments for critical applications. Also included are one RS-485 port for I/O communications or other RS-485 devices, and two RS-232 ports, one of which offers full handshaking control, useful for connecting to wired or wireless modems and other network equipment where host/controller communication control is desired. In addition, point-to-point protocol (PPP) support is included for use in creating TCP/IP (Transmission Control Protocol/Internet Protocol) networks over serial or PSTN (Public Switched Telephone Network) lines.

SNAP PAC R-Series

SNAP PAC R-series controllers are "on-the-I/O-rack" controllers designed for cell control and smaller point count applications where



Opto 22 SNAP PAC controllers come in rack-mounted (R-series) and standalone (S-series) versions to meet different application requirements.

the I/O needs are geographically contained. The PAC R-series currently includes the **SNAP-PAC-R1** and **SNAP-PAC-R2** controllers. Each of these rack-mounted controllers delivers a compact, affordable solution in a small, integrated package. The SNAP-PAC-R1 and SNAP-PAC-R2 each feature two independent, auto-negotiating 10/100 Mbps Ethernet interfaces that can be used for network segmenting or Ethernet link redundancy, allowing the PAC R-series controller to scale up to larger systems or be a member in a PAC-S distributed system. Finally, the SNAP-PAC-R1 and SNAP-PAC-R2 each feature a 32-bit multitasking processor with floating point unit; 16 MB of RAM, 8 MB of flash memory, and 2 MB of battery-backed RAM; and one RS-232 port with full handshaking control.

Integrated ioProject Software

Both the PAC-S and PAC-R versions of the SNAP PAC family are specifically designed for use with Opto 22's latest release of ioProject Basic and Professional, an integrated suite of applications, programming tools, and utilities. Both SNAP PACs ship with ioProject Basic at no charge, which includes ioControl™ Basic (a flowchart-based programming tool) and ioDisplay™ Basic (an HMI development and runtime application.) For advanced applications requiring OPC, link redundancy, segmented networking, or migration from legacy Opto 22 control systems, ioProject Professional provides an expanded feature set with added functionality including an OPC server and an Opto 22 FactoryFloor® import facility.

About Opto 22

Opto 22 develops and manufactures hardware and software products for applications in industrial automation, remote monitoring, and data acquisition. Using standard, commercially available Internet, networking, and computer technologies, Opto 22's input/output and control systems allow customers to monitor, control, and acquire data from all of the mechanical, electrical, and electronic assets that are key to their business operations. Opto 22's products and services support automation end users, OEMs, and information technology and operations personnel. Founded in 1974 and with over 85 million Opto 22-connected devices deployed worldwide, the company has an established reputation for innovation, quality, and reliability.

Opto 22 products are sold through a worldwide network of distributors, partners, and system integrators. For more information, contact Opto 22 headquarters at 800-321-6786 (951-695-3000) or visit the website at www.opto22.com.